


30" Built-in Wall Oven

W0S30100SS



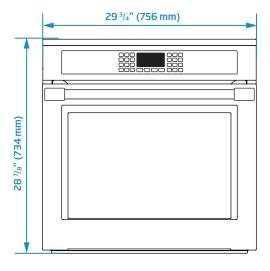
KEY FEATURES

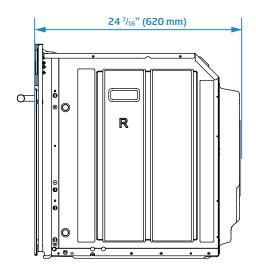
- 12 Cooking Functions
- Full Extension Telescopic Lower Rack
- 2 Wire Heavy Duty Racks with Wrap Around Metal Tines
- 5.7 cu. ft. Oven Space
- Cooling Fan
- Door Lock

Type Size	Built-in Oven
ize	
	30"
Color	Fingerprint-free Stainless Steel
Oven Type / Upper Oven Type	Multifunction
Control Type	LED Multicolor Display
FU	NCTIONS
Cooking Functions	12
SURF Convection	Yes
Convection Broil	Yes
Bake	Yes
Broil	Yes
ast Preheat	Yes
	AL FEATURES
Self-clean (Programmable) vith Multilevel Selection	Yes
Sabbath Mode	Yes
Electronic Timer (Programmable)	Yes
Special Food Preset Programs	Yes
Sabbath Mode	Yes
OVEN DOOR	
Oven Glass Window	"O" Shaped Metal & Glass
Door Cooling System	Cool Touch Door - 4 Pane Glass
	ITY / ACCESSORIES
Net Capacity (cu. ft)	5.7 cu. ft
Cavity Enamel Color	Black
nterior Oven Lights	2 x Square Halogen Lights
Broil Lower Heating Element	Yes
2-Heavy Duty Wire Oven Racks	Yes
Full Extension Telescopic Rack	Lower Rack
Meat Probe	Included
Easy-to-clean Enamel	Yes
Broiler Pan	Included
	L INFORMATION
:W/Amp rating	220 - 240 V, 60 Hz
	IENSIONS
Required Cutout Dim (H x W x D)	28 ¼" x 28 ½" x 24"
Product Dim (H x W x D)	28 ⁷ / ₈ " x 29 ³ / ₄ " x 24 ⁷ / ₁₆ " (73.3 x 75.5 x 62 cm)
Product Weight	193.12 lbs. (87.6 kg)
Packed H x W x D	33 ¹ / ₄ " x 33 ³ / ₄ " x 30 ¹ / ₁₆ " (84.5 x 85.7 x 76.4 cm)
Packed Weight	210.54 lbs. (95.5 kg)

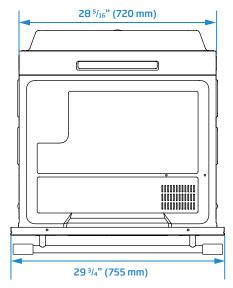
Front

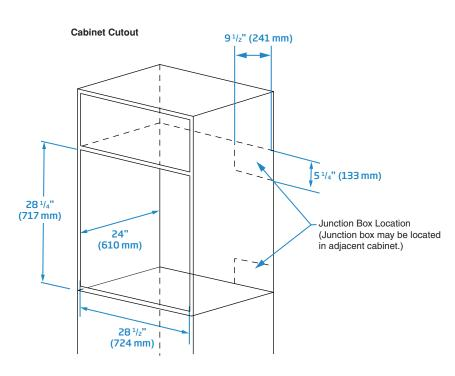
Side





Top





If installing in lower cabinet, leave 4" (102 mm) minimum clearance below.

NOTE TO THE INSTALLER: All height, width, and depth dimensions are shown in inches (as well as metric). Beko U.S., Inc. reserves the absolute and unrestricted right to change product materials and specifications, at any time, without notice. Please visit our website, www.BekoAppliances.com, or call 888.352.2356 to verify the latest specifications with final dimensional data and other details prior to installation and making a cutout. Applicable product limited warranty information may be found in accompanying product materials, or you may contact your account manager for further details. Proper installation is the responsibility of the installer. Product failure due to improper installation is not covered under the Limited Warranty.

