ECTM24102

24" Electric Cooktop



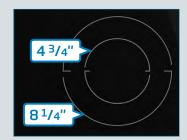


GENERAL PROPERTIES	
Size	24"
Finish	Black Tempered Glass
Control Type	Electronic Touch Controls
Control Lock	Yes
Fuel Type	Electric

FEATURES & PERFORMANCE		
Cooking Levels	9	
Zone Configuration	4 Vitroceramic	
Front Left	3 15/16" - 600 W	
Rear Left	5 1/2" - 1,200 W	
Front Right	3 15/16" - 600 W	
Rear Right	Dual 4 3/4" / 8 1/4" - 750 / 2,200 W	
Fast Boil Key (Boost)	Yes	
Low Power Key (Keep Warm)	Yes	
Residual Heat Indicators	Yes	
Independent Zone Timers	Yes	



PREMIUM TECHNOLOGY



DUAL ELEMENTS

Choose the size of the element to match the size of the pan for more efficient heating.



RESIDUAL HEAT INDICATOR

Cooktop indicators alert you when the cooking zone is too hot to touch safely.



FAST BOIL KEY

Add a boost of power so you can quickly heat a pan for searing or stir-frying, or boil water fast.

ECTM24102

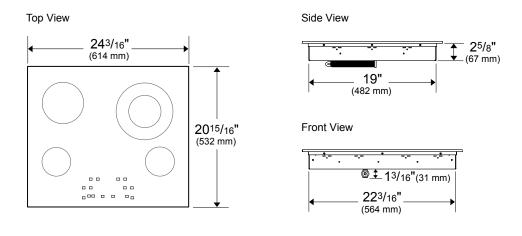


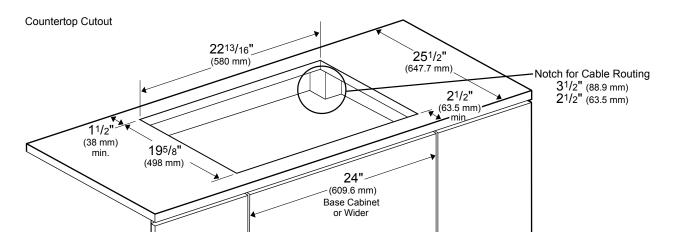


TECHNICAL INFORMATION	
Total Power Consumption	4,800 W
Volts / Frequency	240/208 V, 60 Hz
Min. Circuit Breaker Size	30 A
Electrical Connection	Flexible Conduit, 3-Wire or 4-Wire

DIMENSIONS & WEIGHT	
Product (H x W x D) (in)	17/16 x 24 3/16 x 20 15/16
Required Cutout Size (W x D) (in)	22 13/16 x 19 5/8
Carton (H x W x D) (in)	6 11/16 x 26 3/4 x 26
Product Weight (lbs)	24.47
Shipping Weight (lbs)	28.88

WARRANTY	
Entire Appliance	2-Year Full Warranty



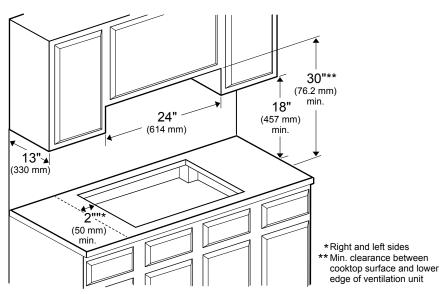


ECTM24102

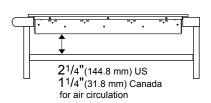
beko

24" Electric Cooktop

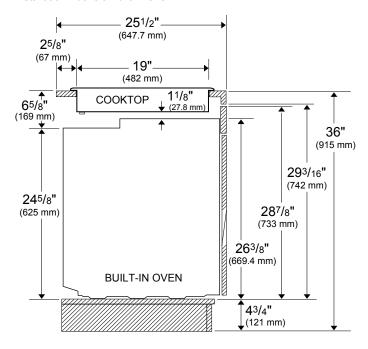
Clearances



Front View



Installation Above a Built-in Oven



NOTE TO THE INSTALLER: All height, width, and depth dimensions are shown in inches (as well as metric). Beko U.S., Inc. reserves the absolute and unrestricted right to change product materials and specifications, at any time, without notice. Please visit our website, www.BekoAppliances.com, or call 888.352.2356 to verify the latest specifications with final dimensional data and other details prior to installation and making a cutout. Applicable product limited warranty information may be found in accompanying product materials, or you may contact your account manager for further details. Proper installation is the responsibility of the installer. Product failure due to improper installation is not covered under the Limited Warranty.